



INTERIM RESULTS

for the half year ended 25 March 2011







INTERIM RESULTS



Highlights

Financial Review

Operating Review

Outlook

Q&A

Patrick Coveney, CEO

Alan Williams, CFO

Patrick Coveney, CEO

Patrick Coveney, CEO

Open to the Floor

HIGHLIGHTS



- Good Group HI performance in challenging market conditions
- Pursuit of Northern Foods combination did not distract from underlying performance and development of the Group in the UK and US
- Completion of the refinancing of primary bank facility in May of £280m, pushing average debt maturity to 4.6 years
- An organisation fully focused on driving shareholder value through growth in our core business, supplemented, in time, by appropriate on-strategy corporate development



FINANCIAL REVIEW

Alan Williams
Chief Financial Officer

2011 FINANCIAL DELIVERY



Revenue	HI FYII €442m	Versus H1 FY10 +7.9%	CC*** vs HI FYI0 +4.4%
Operating profit*	€27m	+1.7%	-2.2%
Operating margin*	6.1%	-40bps	-40bps
Effective tax rate	18%	-	N/A
Continuing adjusted EPS**	6.8c	+41.7%	+35.4%

^{*} before exceptional items and acquisition related amortisation

^{**} before exceptional items and acquisition related amortisation, pension financing, change in the fair value of derivatives and FX effects

^{***} constant currency

CONVENIENCE FOODS



Continuing

	HI FYII €m	HI FYI0 €m	% Change	% Change CC*
Revenue	402.4	372.0	+8.2%	+4.3%
Operating profit**	26.0	24.8	+4.9%	+0.7%
Margin	6.5%	6.7%		

- Encouraging sales performance
 - Challenging consumer & retail environment
 - Significant weather disruption in UK and US
- Margin decline of 20bps in face of challenging market conditions and weather impact

^{*} constant currency

^{**} before exceptional items and acquisition related amortisation

INGREDIENTS & PROPERTY



Continuing

	HI FYII €m	HI FYI0 €m	% Change	% Change CC*
Revenue	39.5	37.5	+5.3%	+5.3%
Operating profit**	1.0	1.8	-42.4%	-42.4%

- Division represents less than 10% of Group activity
- Comprises edible oils, molasses and property trading
- Reduction in operating profit fully explained by year-on-year decrease in property trading profits
- Work continues on monetising latent value in property portfolio

^{*} constant currency

^{**} before exceptional items and acquisition related amortisation

DECREASING FINANCE COST



€m	HI FYII	HI FYIO
Bank interest payable	(9.2)	(13.9)
Unwind discount to present value	0.1	(0.2)
Finance cost*	(9.1)	(14.1)
Pension charge	(0.7)	(0.1)
FX/Fair value of derivatives	<u>4.0</u>	(<u>0.8</u>)
Net finance charge	(<u>5.8</u>)	(<u>15.0</u>)

^{*} before fair value, FX and pensions



EPS AND DIVIDEND

€ cent	HI FYII	HI FYI0
Adjusted EPS - continuing EPS - discontinued EPS Total adjusted EPS	6.8 6.8	4.8 <u>3.7</u> 8.5
Dividend per share - interim proposed	3.0	3.0

- Continuing adjusted EPS up 41.7% (on a reported basis)
- Total dividend for FYII
 expected to be within the
 40-50% of EPS payout policy
 range

NET EXCEPTIONAL COSTS



HI FYII Exceptionals	Income Statement €m	HI Cash Impact €m
Transaction costs	(13.6)	(7.7)
Legal settlement	(4.1)	(3.2)
Pre tax impact	(17.7)	(10.9)
Tax on exceptional items	0.1	n/a
Post tax impact	(17.5)	(10.9)
Prior year items cash impact	_	(3.5)
Total	(17.5)	(14.4)



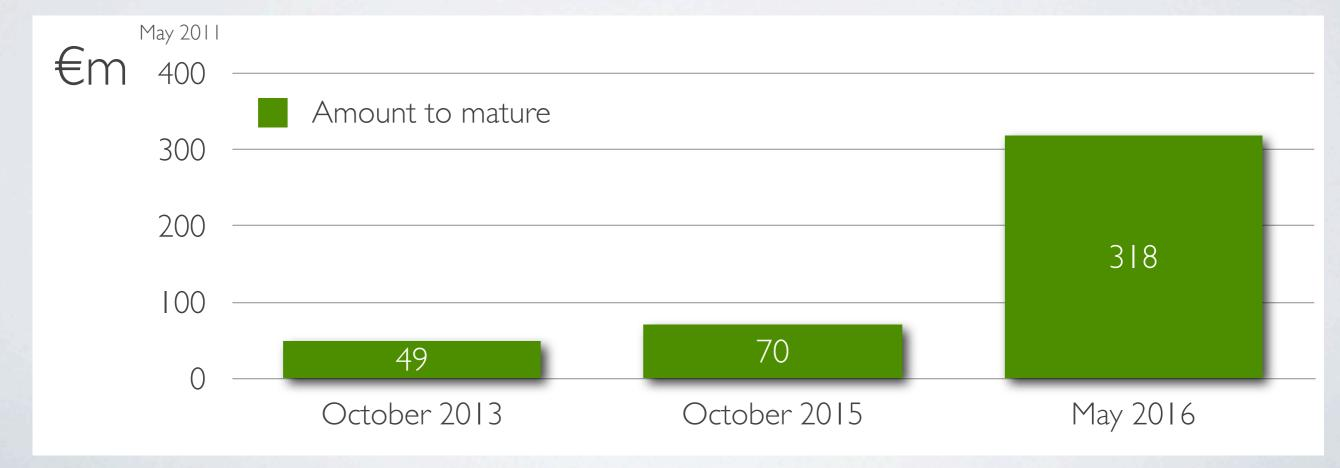


€m	HI FYII
EBITDA	37.7
Working capital movement	(20.6)
Net capex	(15.2)
Exceptional items	(14.4)
Acquisition/disposal of undertakings	(12.6)
Interest payments	(10.6)
Settlement of derivatives	(4.6)
Pension deficit funding	(4.9)
Dividends payable	(4.8)
Purchase of own shares, tax, other movements	(1.6)
Net cashflow	(51.6)
Other movements including FX and hedge accounting movement	8.3
Opening net debt	(193.4)
Closing net debt	(236.7)

REFINANCING



- In May 2011, a new primary bank facility of £280m was put in place for a five year term at improved rates
- This extends our average debt maturity from 1.6 years to 4.6 years



SUMMARY FINANCIAL PERFORMANCE



- Good performance in Convenience Foods despite challenging market conditions
- Ingredients & Property performance impacted by reduced property trading profits
- Continuing adjusted EPS growth of 41.7% to 6.8 cent
- Interim dividend of 3.0 cent with FY11 payout ratio expected to be within the 40-50% policy range
- Completion of refinancing of primary bank facility of £280m for five year term






OPERATING REVIEW, STRATEGY & OUTLOOK

Patrick Coveney Chief Executive Officer

SUMMARY





I. Drivers of HI FYII performance

- Market factors impacting revenues and operating performance
- Category scale driving strong performance in Food to Go and Prepared Meals
- Emerging US business

2. Group strategic priorities

- Group strategy
- Corporate development

3. Outlook

I. OUR HI FYII PERFORMANCE



Constant currency Convenience Foods business performance

Revenue growth	+4.3%
Operating profit growth	+0.7%
Operating margin	6.5%

- Good performance in Convenience Foods despite market challenges
- Continued delivery of above market revenue and share gains across portfolio
- Enhanced reputation with customers reflected by multiple industry and supplier awards
- Further progress in the US business

I. DEMAND VOLATILITY





- Decline in consumer sentiment in Jan-Mar 2011 impacted on grocery spend
- Severe weather disruption in Dec 2010 (& in US in Jan 2011) had a significant impact on operations, supply chain and shopper behaviour
- Consumer recovery in volumes evident as we transitioned to H2

I.INPUT PRICE VOLATILITY



COMMODITY INFLATION

- FY I 0 overall commodity price movements negligible
- FYII overall inflation running at c. 4% to 5%
 - Less pronounced in HI
 - More pronounced in H2
 - Significant inflation pressure in sugar, paper, dairy, bread & oils
 - Over 85% covered for FYII
- Greencore processes to mitigate impact
 - Total Lowest Cost & Lean
 - Price increase traction
 - Product reconfiguration

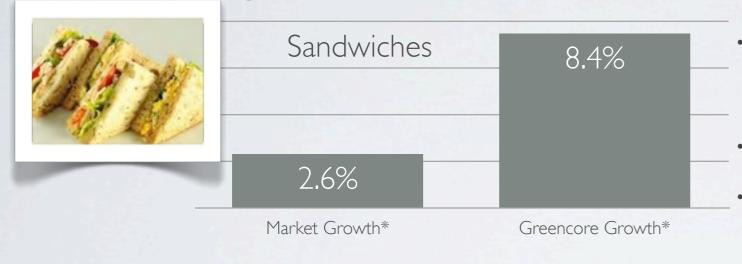
Despite consumer, weather and inflation impacts, our
 Convenience Foods business has delivered well:

- Constant currency sales growth of 4.3%, with encouraging trajectory through HI
- Operating margin 6.5%

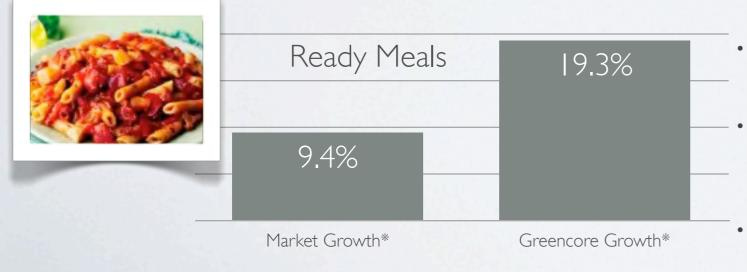
I. KEY PERFORMANCE DRIVERS



At our largest businesses



- Strong overall category performance, share gains with core customers and significant new business wins sustained an above market trajectory
- Trend indicates consumers trading up from value to core
- Customer focus, consumer insight, manufacturing scale, distinctive distribution and organisational stability represent the foundations for this performance



- Re-energised category delivering strongly across multiple customers
- Better industry supply/demand balance allowing investment in consumer insight and product development to sustain quality and growth
- Year-on-year impact of new business wins driving strong above market growth

I. PROGRESS INTHE US



- Newburyport re-fit and capacity upgrade completed in November 2010
- 'On A Roll' acquired to drive food to go sales, especially in convenience channels - already fully integrated and performing well
- Weight Watchers customer footprint extended to Wal-Mart





2. GROUP STRATEGY



Strategy

- A focused convenience foods business capitalising on favourable, long-term consumer and retailer dynamics
- An industry leading UK business, supplemented by an emerging regional US business
- Business growth driven by attractive organic growth supplemented by 'on strategy' corporate development

Driver

- Centred on chilled prepared foods
- Focused on private label
- Market leading category scale
- Concentration on mass market retail
- Well-invested, efficient assets
- Latent value in property portfolio to be monetised
- Excellent, motivated, empowered leadership team
- A distinctive, performance-orientated, energetic and entrepreneurial culture

2. CORPORATE DEVELOPMENT



- Group strategy drives development agenda
- Our team devoted considerable time and resources to a combination with Northern Foods - a combination that was fully aligned with our strategy
- Although disappointed, we gained several important insights from the 'Northern' process
- Good development opportunities continue to exist but we will be measured, strategic and highly value sensitive in our approach





3. OUTLOOK



- Good trading in Convenience Foods in HI FYII
- Seasonally more important second half has started well and we continue to experience strong demand for our convenience food offerings
- Input price inflation is now running at more pronounced levels - managing its impact will remain a key area of focus
- With continued good revenue growth, coupled with a material reduction in interest charges, the Board anticipates delivering adjusted EPS in line with market expectations

